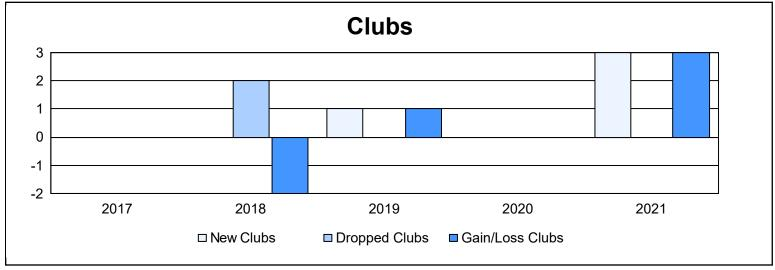
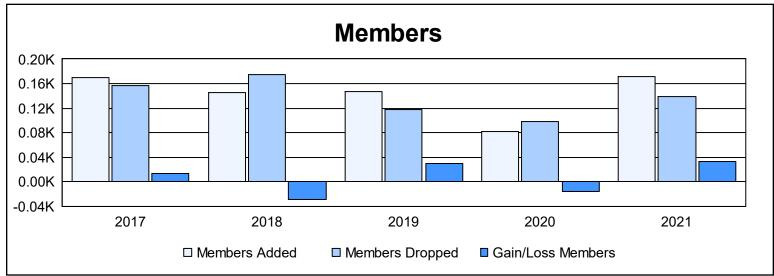
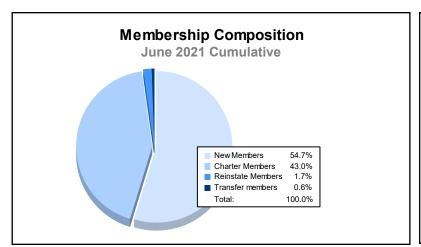
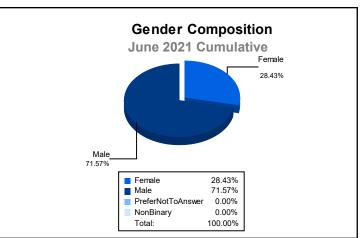
District 11 D2 As of June 2021 Cumulative

Year	New Clubs	Dropped Clubs	Gain/ Loss Clubs	New Members	Charter Members	Reinstate Members	Transfer Members	Total Member Added	Total Members Dropped	Gain/ Loss Members
2016-2017	0	0	0	155	0	8	7	170	157	13
2017-2018	0	2	-2	132	1	7	5	145	174	-29
2018-2019	1	0	1	120	20	5	2	147	118	29
2019-2020	0	0	0	75	0	5	2	82	98	-16
2020-2021	3	0	3	94	74	3	1	172	139	33
Average	1	0	0	115	19	6	3	143	137	6









MBR0065 Page 2 of 2 8/17/2021 9:40:58AM